





Alpha
Line for NEXO





Functional Specialized

The Excellent Line offers the perfect balance between purist design and functional technology for first-class atmosphere.

The new Excellent Line Alpha was specially developed for the high-end entertainment sector, making it the perfect complement to NEXO loudspeakers.

Alpha Line for NEXO

can accommodate the complete NEXO loudspeaker range, from stadium to gala.



NEXO

The Excellent Line Alpha for NEXO is a flexible DesignStand solution for all NEXO full-range and subwoofer cabinets. Especially in small to midsized event locations, the Excellent Line Alpha for NEXO performs to perfection. The combination of the discreet DesignStand with one of the most powerful PA systems on the market offers new solutions for high-class event locations. The audience can focus on the subject of the event and is not disturbed by massive ground stacks or tower lifts. Moreover the sound performance meets the highest demands.



Alpha Line for NEXO STM/M Series

changes the look of a ground stack.

No subwoofers are needed to raise full-range cabinets to their working height.

The selected subwoofer does not need rigging compatibility to the full-range modules.




Three different Baseplates

accommodate the complete NEXO range of subwoofers and can be combined individually with different tops.

With holes for permanent installation.

The Adapter Heads

are specialized on the NEXO Series STM/M, PS and ID.



DesignStand for NEXO



Applications

indoor stand for NEXO loudspeakers $\overline{\Box}$

Height Options

STM/M Series min. 150 cm max. 270 cm

> PS Series min. 170 cm max. 290 cm

ID Series

min. 180 cm

max. 300 cm



adapter heads for NEXO Series STM/M, PS, ID

Adapter Heads




Capacity


max. recommended load 240 kg



Baseplates

BP1000, BP800 and BP650 with decentralized mount

















Adapter Heads

NEXO STM/M adapter head | 17 kg NEXO PS adapter head | 13 kg NEXO ID adapter head | 4.4 kg

Extensions

10 x 10 cm quadratic pipes 100 cm | 6.4 kg 80 cm | 5.4 kg 60 cm | 4.4 kg

5 x 5 cm quadratic pipes (NEXO ID only) 100 cm | 2.3 kg 80 cm | 2 kg 60 cm | 1.6 kg

Baseplates

BP1000 | 61 kg BP800 | 35 kg BP650 | 20 kg

With the three baseplates, every NEXO full-range cabinet can be used without subwoofer–neither the weight of the subwoofer is necessary nor the subwoofer itself as a stand.

The three baseplates are matched to three sizes of subwoofer lines. The baseplate BP1000 is designed for heavy subwoofers such as S118 and MSUB15. This baseplate is the choice for STM M46, M28, M10 and M6 line arrays. BP1000 also fits with the PS adapter head.

The BP800 works with LS600 and LS400 in combination with the PS family or M6 line array.

The BP650 is for the ID family and can accommodate a slim 50x50mm column pipe, which matches with the ID Series. The baseplate BP650 accommodates the subwoofers ID S110, ID S210 (upright) and LS400. All baseplates can be attached through holes on substructures.

Baseplate BP1000 for NEXO STM/M and PS Series

Color: RAL 9005





Baseplate BP800

for NEXO PS Series

Color: RAL 9005

Baseplate BP650

for NEXO ID Series

Color: RAL 9005















LS600 upright

LS400

The NEXO full-range cabinets are divided into three groups. The STM/M Group consists of STM46, STM28, M10 and M6. The STM/M adapter head works with a 10 x 10 cm quadratic column and has changeable mounting bars for the different cabinets.

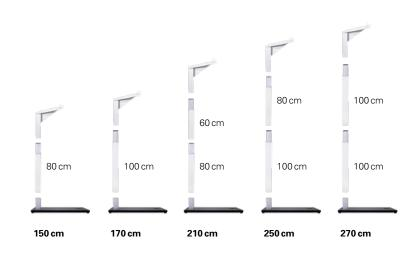
The PS Series includes PS8, PS10, PS15 and one S12 vertical. The PS adapter head also has a 10 x 10 cm quadratic column.

The ID Series got a new 5×5 cm quadratic column with an innovative rotating mechanism. As the ID Series is the slimmest cabinet (13 cm), the combination with the 5×5 cm column looks well balanced.

Height Options for NEXO STM/M Series



Baseplate and Mount for NEXO STM/M Series

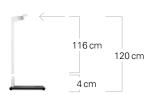


Height Options for NEXO PS Series

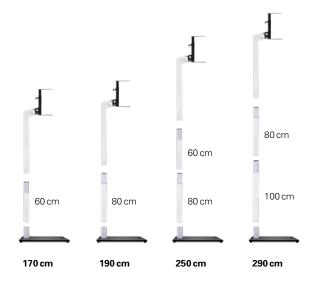


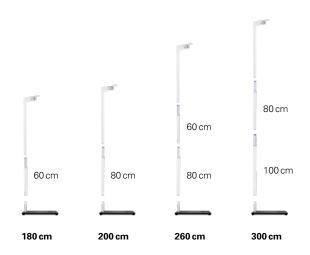
Baseplate and Mount for NEXO PS Series

Height Options for NEXO ID Series



Baseplate and Mount for NEXO ID Series





16 / 17 Compatibility


NEXO STM/M Series

Compatibility



Baseplate

The NEXO STM/M adapter head is combined with the baseplate BP1000.




All STM/M tops work with BP1000 and can be combined with any suitable bass.

Adapter Head for NEXO STM/M Series

Color: RAL 7035






The STM/M adapter head has changeable bars for the different line arrays. The maximum load is 240 kg, which is the weight of four M46 cabinets. The overall height of the ground stack is 4 m. The first cabinet can be tilted in negative and positive directions.

NEXO PS Series Compatibility



Baseplate

The NEXO PS adapter head can be combined with the baseplate BP800 or BP1000.



All PS tops can be combined with BP800 or BP1000.

Adapter Head for NEXO PS Series

Color: RAL 7035



The PS adapter head accommodates PS8, PS10, PS15 and one S12 vertical. The PS clamp is attached to the back of the loudspeakers and therefore is barely visible to the audience. The clamp can rotate in positive and negative directions. The speaker cables run inside the column.

Frontfill NEXO ID 24



In very tight spaces, positioning a small fill cabinet can be a challenging task. The PS clamp is prepared to accommodate an IDT-QRA and ID24. The ID24 can rotate 180 degrees and can be tilted vertically. The speaker cable can run inside the PS head.

NEXO ID Series Compatibility



Baseplate

The NEXO ID adapter head can be combined with the baseplate BP650.



Top ID24 Subwoofer ID S210 upright, ID S110, LS600 upright, LS400

Adapter Head for NEXO ID Series


Color: RAL 7035



The ID adapter head with its 5 x 5 cm quadratic column is slimmer than the STM/M or PS adapter head to ensure good proportions. NL4 speaker cables can still be run inside the quadratic column. The ID speaker is tiltable in positive and negative directions. After adjusting the angle, the rotating mechanism is hidden by a cover. The ID24 cabinet is fixed with an M10 screw to the rotating mechanism.

Extensions for NEXO ID Series

Color: RAL 7035



Let us advise you on the capabilities of Excellent Line Alpha: +49 (0) 54 52-97 33 10

The components of Excellent Line Alpha are manufactured and distributed in Germany.



H.O.F. ALUTEC Metallverarbeitungs GmbH & Co. KG Brookstrasse 8 D-49497 Mettingen

T +49 (0) 54 52 – 97 33 10 F +49 (0) 54 52 – 97 33 19

sales@h-of.de

The Excellent Line is a developing brand, so we welcome your feedback: vision@excellent-line.com

